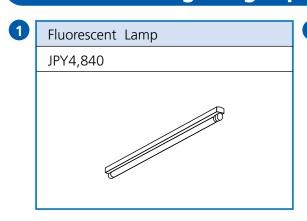

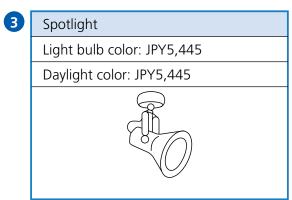
Electricity

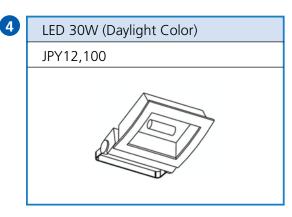
- In case of using the Rental Display System, it is not required to submit "Electrical Service (I)".
- The Rental Display System includes basic electrical service. In case you need extra lighting, it is required to fill in "Electrical Service (I)" to apply.
- If you require extra lighting, note that the additional primary wiring and branch circuit construction is required, regardless of the current wiring circuit construction and electrical consumption.
- Exhibitors are requested to refrain from bringing their own lighting equipment to avoid any electrical trouble on site. If there are any other items you require, contact the official contractor directly.
- Total price is calculated by adding the amount in (A), (C) and (D). Amount in (C) and (D) depend on the wattage of the lighting equipment you order.
- Amount indicated in (C) includes both construction and electricity consumption charge.
- Amount in (C) and (D) will be automatically charged according to the equipment you order. The period or the span in which the electricity is consumed is irrelevant. e.g. Either when the electricity was consumed from 8:00am (move-in time) or from 10:00am, the amount charged in (C) and (D) will be the same.

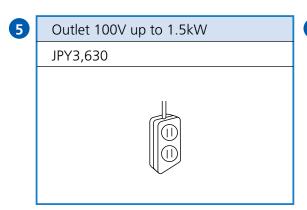
Rental Lighting Equipment Catalogue

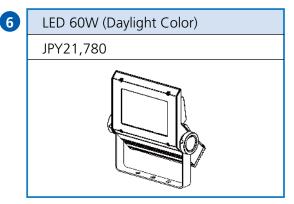












^{*10%} consumption tax included.

^{*}Order these equipment by submitting the form "Electrical Service (${\rm I\hspace{-.1em}I}$)".

Electrical Service (I)					
Send this Form to:	SUZUKI DENKI Co., Ltd. Contact: Ms. Arai / Mr. Toda TEL: +81-3-3842-8201 E-mail: japan-mfg@suzukidenki.co.jp		Apr. 26 (Fri)		
Show Title	:	Booth #:	-		
Company Name:					
Contact (Mr./Ms.):		TEL:			
E-mail:					

For exhibitors who do not apply for the Rental Display System, it is required to apply for this service to use electricity in your booth. Please fill in the blanks below and submit via E-mail.

Summary of Total Cost:

Sub-Total of (A)	JPY
Sub-Total of (C)	JPY
Sub-Total of (D)	JPY
Grand Total (A)+(C)+(D)	JPY

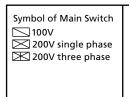
Primary Wiring Service for:

- -Space Only Exhibitors
- -Rental Display System Exhibitors who request a different power supply

100V single phase	50Hz	kW	JPY
200V single phase	50Hz	kW	JPY
200V three phase	50Hz	kW	JPY

Position

 Please specify the position of the main switch or submit a booth layout which indicates the position of the main switch.



Front of Booth

Send confirmation of order to:

Name:	TEL:
E-mail:	

Send invoice to:

Name:	TEL:
Company:	E-mail:

Payment to be made via:

 \square Japanese yen (cash) \square Credit card (AMEX, VISA or Master)

Notes for Application:

- Forward all inquiries via **E-mail**. (See the contact details above.)
- Submit a **booth layout** which indicates all of your equipment and wattage per each.

< SUPPLY HOURS >

The 2nd day of move-in noon – 10:00pm

The 1st day of the show
The 2nd day of the show
The last day of the show
The last day of the show
The last day of the show

*Contact directly to the contractor for early / late electrical supply or any other inquiries.

Method of Payment Official contractor will visit your booth to collect payment during the show period either in Japanese yen (cash) or the following credit cards (AMEX, VISA or Master).

Electrical Service (II)

Send this Form to:	contact many many min road			Apr. 26 (Fri)				
Show Title	Show Title:		Booth #:		_			
Company N	Name:							
Contact (M	r./Ms.):		TEL:					
E-mail:								
Yo	our electrical contractor:							
Person in charge: Mr./Ms				TEL: .				
Connec	tions at 100V (Secondary	Wiring)			*10% consumption tax included			
	Lighting Equipment		Amount*		Watts			
	scent Lamp	JPY 4,840 ×	pcs.= JPY		pcs.= W			
(Light	ght with arm bulb color /□Daylight color)	JPY 6,050 ×	pcs.= JPY		pcs.= W			
la Cnati	ah+	I						

Lightning Equipment	, illiounit					
1. Fluorescent Lamp	JPY 4,840 ×	pcs.= JPY			pcs.=	W
2. Spotlight with arm	JPY 6,050 ×	pcs.= JPY			ncs -	W
(☐ Light bulb color /☐ Daylight color)	JF1 0,030 X	pcs.= Jr i			pcs.=	VV
3. Spotlight	IDV E 44E	nes IDV		nes	W	
(☐ Light bulb color /☐ Daylight color)	JPY 5,445 ×	pcs.= JPY			pcs.=	VV
4. LED 30W (Daylight color)	JPY 12,100 ×	pcs.= JPY			pcs.=	W
5. Outlet 100V up to 1.5kW	JPY 3,630 ×	pcs.= JPY	(W) ×	pcs.=	W
6. LED 60W (Daylight color)	JPY 21,780 ×	pcs.= JPY			pcs.=	W
	Total Amount (A) = JPY		Tota	al Watts (B) =	W

^{*}Please contact the contractor when you need outlets for 200V.

Primary Wiring

Total Watts (B) Amount (C) under 1kW JPY 13,200 1.01~2.0kW JPY 26,400 2.01~3.0kW JPY 39,600 3.01~4.0kW JPY 52,800 JPY 13,200/1.0kW Above 4.01kW

Branch Circuit Construction

Total Watts (B)	Amount (D)			
under 1.5kW	JPY 6,050			
1.51~3.0kW	JPY 12,100			
3.01~4.5kW	JPY 18,150			
4.51~6.0kW	JPY 24,200			
Above 6.01kW	JPY 6,050/1.5kW			