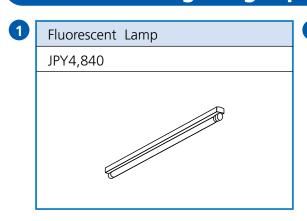

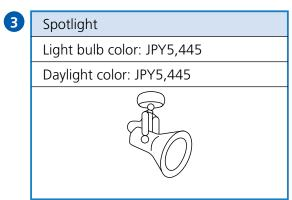
Electricity

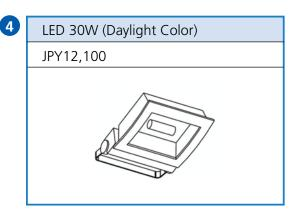
- In case of using the Rental Display System, it is not required to submit "Electrical Service (I)".
- The Rental Display System includes basic electrical service. In case you need extra lighting, it is required to fill in "Electrical Service (II)" to apply.
- If you require extra lighting, note that the additional primary wiring and branch circuit construction is required, regardless of the current wiring circuit construction and electrical consumption.
- Exhibitors are requested to refrain from bringing their own lighting equipment to avoid any electrical trouble on site. If there are any other items you require, contact the official contractor directly.
- Total price is calculated by adding the amount in (A), (C) and (D). Amount in (C) and (D) depend on the wattage of the lighting equipment you order.
- Amount indicated in (C) includes both construction and electricity consumption charge.
- Amount in (C) and (D) will be automatically charged according to the equipment you order. The period or the span in which the electricity is consumed is irrelevant. e.g. Either when the electricity was consumed from 8:00am (move-in time) or from 10:00am, the amount charged in (C) and (D) will be the same.

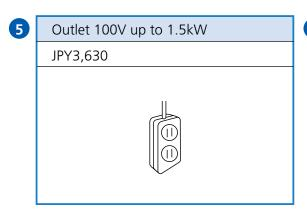
Rental Lighting Equipment Catalogue

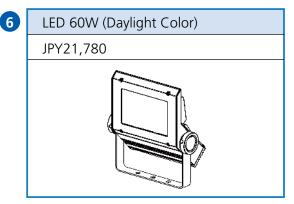












^{*10%} consumption tax included.

^{*}Order these equipment by submitting the form "Electrical Service (${\rm I\hspace{-.1em}I}$)".

Electrical Service (I)			
Send this Form to:	SUZUKI DENKI Co., Ltd. Contact: Ms. Arai / Mr. Toda TEL: +81-3-3842-8201 E-mail: ntw_xr@suzukidenki.co.jp		DEADLINE Apr. 12 (Fri)
Show Title	:	Booth #:	_
Company	Name:		
Contact (Mr./Ms.):		TEL:	
E-mail:			
	ors who do not apply for the Rental Displa . Please fill in the blanks below and subm	,	apply for this service to use electricity in

Summary of Total Cost:

Sub-Total of (A)	JPY
Sub-Total of (C)	JPY
Sub-Total of (D)	JPY
Grand Total (A)+(C)+(D)	JPY

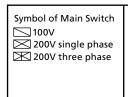
Primary Wiring Service for:

- -Space Only Exhibitors
- -Rental Display System Exhibitors who request a different power supply

100V single phase	50Hz	kW	JPY
200V single phase	50Hz	kW	JPY
200V three phase	50Hz	kW	JPY

Position

• Please specify the position of the main switch or submit a booth layout which indicates the position of the main switch.



Front of Booth

Send confirmation of order to:

Name:	TEL:
E-mail:	

Send invoice to:

Name:	TEL:
Company:	E-mail:

Payment to be made via:

☐ Japanese yen (cash) ☐ Credit card (AMEX, VISA or Master)

Notes for Application:

- Forward all inquiries via **E-mail**. (See the contact details above.)
- Submit a **booth layout** which indicates all of your equipment and wattage per each.

< SUPPLY HOURS >

The 2nd day of move-in noon – 10:00pm

The 1st day of the show 8:00am - the end of the show 8:30am - the end of the show The 2nd day of the show 8:30am - the end of the show The last day of the show

*Contact directly to the contractor for early / late electrical supply or any other inquiries.

Method of Payment

Official contractor will visit your booth to collect payment during the show period either in Japanese yen (cash) or the following credit cards (AMEX, VISA or Master).

Electrical Service (II)

Send this Form to:

SUZUKI DENKI Co., Ltd.

Contact: Ms. Arai / Mr. Toda TEL: +81-3-3842-8201

E-mail: ntw_xr@suzukidenki.co.jp

Apr. 12 (Fri)

Show Title:	Booth #:
Company Name:	
Contact (Mr./Ms.):	TEL:
E-mail:	

Connections at 100V (Secondary Wiring)

Person in charge: Mr./Ms. ___

Your electrical contractor: _____

*10% consumption tax included

Lighting Equipment	Amount*			Watts		
1. Fluorescent Lamp	JPY 4,840 ×	pcs.= JPY			pcs.=	W
2. Spotlight with arm	JPY 6,050 ×	ncs – IDV			ncc –	W
(☐ Light bulb color /☐ Daylight color)	JF1 0,030 X	pcs.= JPY		pcs.=	VV	
3. Spotlight	IDV E 44E	ID\/			nec	14/
(☐ Light bulb color /☐ Daylight color)	JPY 5,445 ×	pcs.= JPY			pcs.=	W
4. LED 30W (Daylight color)	JPY 12,100 ×	pcs.= JPY			pcs.=	W
5. Outlet 100V up to 1.5kW	JPY 3,630 ×	pcs.= JPY	(W) ×	pcs.=	W
6. LED 60W (Daylight color)	JPY 21,780 x	pcs.= JPY			pcs.=	W
	Total Amount (A) = JPY		To	otal Watts (B) =	W

^{*}Please contact the contractor when you need outlets for 200V.

Primary Wiring

	*
Total Watts (B)	Amount (C)
under 1kW	JPY 13,200
1.01~2.0kW	JPY 26,400
2.01~3.0kW	JPY 39,600
3.01~4.0kW	JPY 52,800
Above 4.01kW	JPY 13,200/1.0kW

Branch Circuit Construction

Total Watts (B)	Amount (D)
under 1.5kW	JPY 6,050
1.51~3.0kW	JPY 12,100
3.01~4.5kW	JPY 18,150
4.51~6.0kW	JPY 24,200
Above 6.01kW	JPY 6,050/1.5kW